DUAL-HEATED PRESSURE REGULATOR















Max Inlet: 414 bar (6,000 psi)

Max Outlet: 150 bar (2,175 psi)

Cv 0.06



INTRODUCING THE XHR311...

The XHR311 is a piston-sensed, dual-heated pressure regulator, designed to maintain sample liquids and gases in their vapour state.

Certified to ATEX directive 2014/34/EU, its two 100W heater cartridges, are inserted in spiral machined sheaths, which agitate the media to help with the heat transfer and analysis process. Alternatively, the steam-heated option replaces the heater cartridges with steam tubes.

The propriety PCB is easy to wire and incorporates a potentiometer to adjust the heater temperature setting, and independent channel isolation switches for liquid sampling. In addition, its electrical enclosure meets the requirements of IP66.

ATEX MARKING

The marking on the equipment includes the following information:

Ex II 2 G T3

Ex db IIC T3

Ta = -40°C to +60°C

STANDARD MATERIALS OF CONSTRUCTION

PART	MATERIALS
Body and Bonnet	AISI 316/316L Stainless Steel
Body and Bonnet	(UNS S31600/S31603)
Main Valve Pin	AISI 316/316L Stainless Steel
Main valve Fill	(UNS S31600/S31603)
Soft Seat	PEEK™
Valve Spring	Inconel® X750
Piston	AISI 316/316L Stainless Steel
PISION	(UNS S31600/S31603)
O-Rings	FKM/FPM
Electric Enclosure	Feraloy Iron Alloy

SPECIFICATION

Max. Rated Inlet Pressure	414 bar (6,000 psi)
Outlet Ranges	Up to 150 bar (2,175 psi)
Design Proof Pressure	150% max. working pressure
Seat Leakage	In accordance with ANSI/FCI 70-3
Weight	4.6kg (10.1lbs)

FEATURES AND BENEFITS

2 X 100W HEATER CARTRIDGES

Efficient heaters to maintain sample gases in their vapour state.

ATEX / IECEX CERTIFIED

> Certified for use in category 2 zone 1 hazardous areas.

PISTON SENSING **ELEMENT**

> Perfect for use in challenging conditions.

OPTIONAL ENTRY POINTS FOR CABLE SUPPLY

Power cable supply from left, right or bottom side to suit installation requirements.

NOTE: Product availability and specifications contained herein are subject to change without notice. Consult local distributor or factory for potential revisions and/or service related issues. Pressure Tech Ltd support with product selection recommendations only - it is the users responsibility to ensure the product is suitable for their specific application requirements





Unit 24, Graphite Way, Hadfield, Glossop, Derbyshire, UK, SK13 1QH

T +44 (0)1457 899 307

E sales@pressure-tech.com

W www.pressure-tech.com



DUAL-HEATED PRESSURE REGULATOR















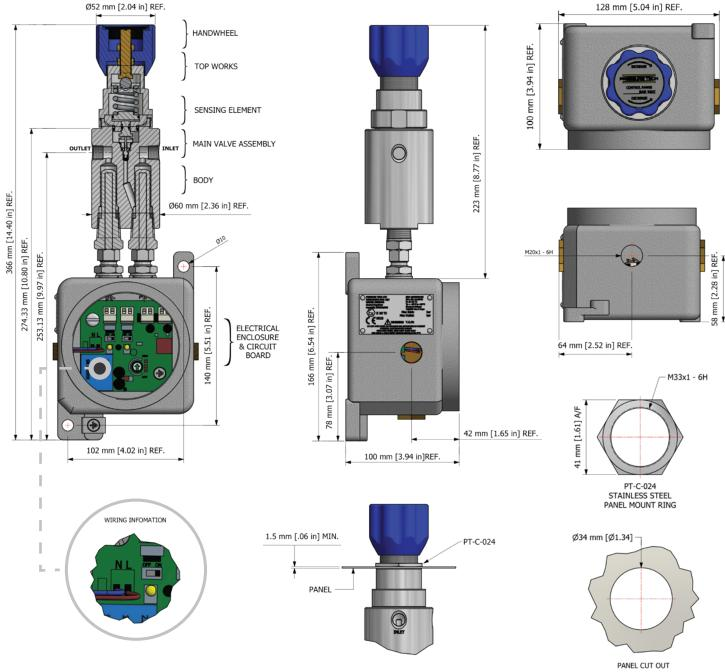
Max Inlet: 414 bar (6,000 psi)

Max Outlet: 150 bar (2,175 psi)

Cv 0.06

DRAWINGS AND INSTALLATION DIMENSIONS

Dimensions shown for 1/4" NPT option - please contact the office for additional connections options.



Note:

All gauge ports are 1/4" NPT as standard.

NOTE: Product availability and specifications contained herein are subject to change without notice. Consult local distributor or factory for potential revisions and/or service related issues. Pressure Tech Ltd support with product selection recommendations only - it is the users responsibility to ensure the product is suitable for their specific application requirements.





PRESSURE TECH LTD

Unit 24, Graphite Way, Hadfield, Glossop, Derbyshire, UK, SK13 1QH

T +44 (0)1457 899 307

F sales@pressure-tech.com W www.pressure-tech.com



DUAL-HEATED PRESSURE REGULATOR



• Gas • Liquid

DiaphragmPiston





Max Inlet: 414 bar (6,000 psi)

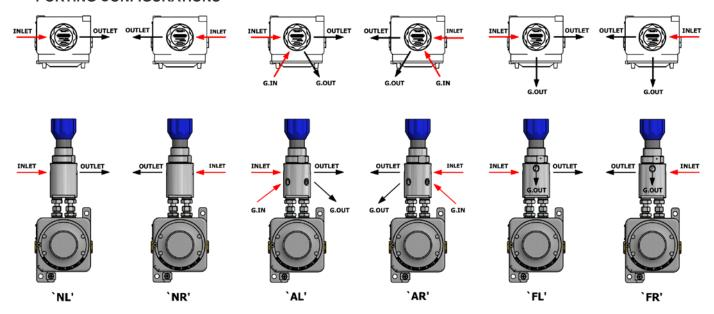
Max Outlet: 150 bar (2,175 psi)

Cv 0.06

FLOW CURVE

Please contact the office for further information.

PORTING CONFIGURATIONS



Notes:

'AL' and 'AR': Gauge ports are not in the same axis as inlet and outlet ports

Additional porting configurations are available - please contact the office for further information.

Pressure Tech Ltd support with product selection recommendations only - it is the users responsibility to ensure the product is suitable for their specific application requirements





DUAL-HEATED PRESSURE REGULATOR















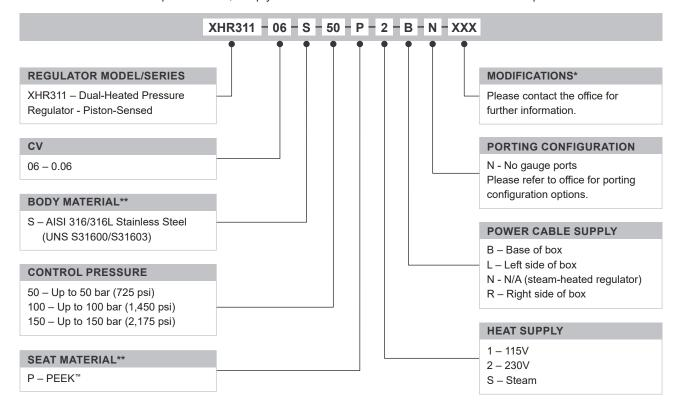
Max Inlet: 414 bar (6,000 psi)

Max Outlet: 150 bar (2,175 psi)

Cv 0.06

ORDERING INFORMATION

To build a Pressure Tech part number, simply combine the characters identified below in sequence:



	PART NUMBER	DESCRIPTION
ervice Kit	SRK-XHR311-06-U-P-M2-V	PEEK™ seat and FKM/FPM seals
Panel Mounting Ring	PT-C-024	-

TRADEMARK: PEEK™ is a trademark of Victrex PLC

- * Where applicable
- ** Other materials may be available please contact the office

NOTE: Product availability and specifications contained herein are subject to change without notice. Consult local distributor or factory for potential revisions and/or service related issues. Pressure Tech Ltd support with product selection recommendations only - it is the users responsibility to ensure the product is suitable for their specific application requirements





