MF401 Datasheet

MEDIUM-FLOWPRESSUREREGULATOR



• Gas	• Liquid	Diaphragm	• Piston	Self- Venting	 Non- Venting 	Max Inlet: 400 bar (5,800 psi)	Max Outlet: 400 bar (5,800 psi)	Cv 2.0
				Ē				

INTRODUCING THE MF401...

The MF401 is a versatile piston-sensed non-venting regulator for liquid and gas applications. The liquid version includes a PEEK[™] seat, whilst the gas option features PCTFE seating.

The MF401 offers a balanced main valve as

standard for up to 400 bar (5,800 psi) inlet pressure. An unbalanced option can be offered alternatively for applications with maximum inlet pressures of up to 50 bar (725 psi).

The regulator housing and 'wetted' components are precision machined from 316 Stainless Steel, unless otherwise specified.

SPECIFICATION

Max. Inlet Pressure	Balanced	Unbalanced
PEEK™	400 bar (5,800 psi)	50 bar (725 psi)
PCTFE	400 bar (5,800 psi)	50 bar (725 psi)

* Pressure regulator rating may be limited by connection type, Cv and/or seat material

FEATURES AND BENEFITS



Product availability and specifications contained herein are subject to change without notice. Consult local distributor or factory for potential revisions and/or service related issues Pressure Tech Ltd support with product selection recommendations only - it is the users responsibility to ensure the product is suitable for their specific application requirements



DESIGNED AND BUILT IN THE UK

PRESSURE TECH LTD

Unit 24, Graphite Way, Hadfield, Glossop, Derbyshire, UK, SK13 1QH

T +44 (0)1457 899 307

- E sales@pressure-tech.com
- W www.pressure-tech.com

STANDARD MATERIALS OF CONSTRUCTION

PART	MATERIALS
Body and Bonnet	AISI 316/16L Stainless Steel
Body and Bonnet	(UNS S31600/S31603)
Main Valve Pin	AISI 316/316L Stainless Steel
	(UNS S31600/S31603)
Soft Seat	PCTFE or PEEK™
Valve Spring	Inconel® X750
Piston	AISI 316/316L Stainless Steel
FISION	(UNS S31600/S31603)
Handwheel	Nylon
O-Rings	FKM/FPM
Loading Spring	Alloy Spring Steel

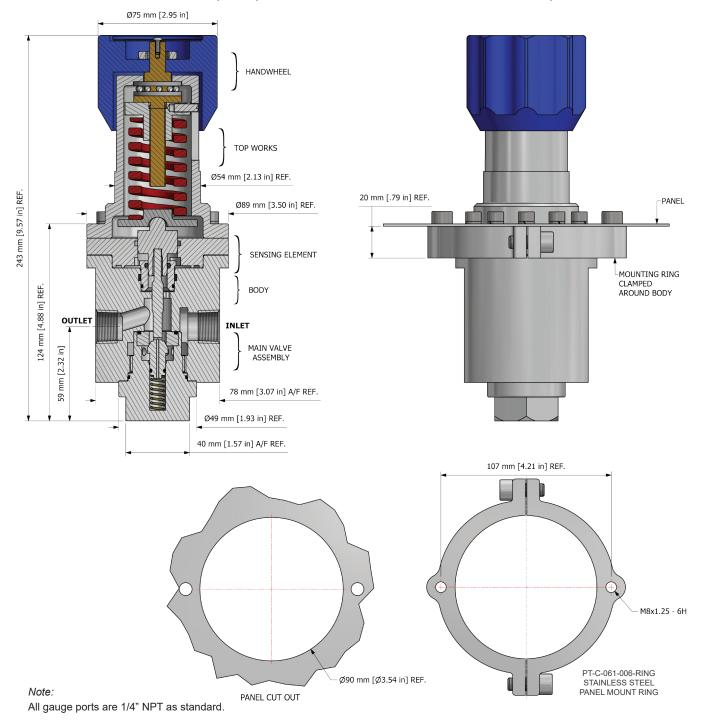
Outlet Ranges Up to 400 bar (5,800 psi) Design Proof Pressure 150% max. working pressure Seat Leakage In accordance with ANSI/FCI 70-3 Weight 5.8kg (12.8lbs)





DRAWINGS AND INSTALLATION DIMENSIONS

Dimensions shown for 1/2" NPT option - please contact the office for additional connections options.



Product availability and specifications contained herein are subject to change without notice. Consult local distributor or factory for potential revisions and/or service related issues Pressure Tech Ltd support with product selection recommendations only - it is the users responsibility to ensure the product is suitable for their specific application requirements



DESIGNED AND BUILT IN THE UK

PRESSURE TECH LTD Unit 24, Graphite Way, Hadfield, Glossop, Derbyshire, UK, SK13 1QH

T +44 (0)1457 899 307

E sales@pressure-tech.com

- W www.pressure-tech.com



MF401 Datasheet

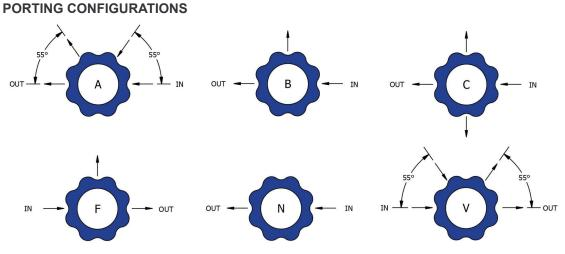
MEDIUM-FLOWPRESSUREREGULATOR

PRESSURE TECH

 Gas ● Liquid
 ● Diaphragm ● Piston
 ● Self-Venting
 ● Non-Venting
 ● Max Inlet: 400 bar (5,800 psi)
 ● Max Outlet: 400 bar (5,800 psi)

FLOW CURVE

Please contact the office for further information.



Note:

Additional porting configurations are available - please contact the office for further information.

Product availability and specifications contained herein are subject to change without notice. Consult local distributor or factory for potential revisions and/or service related issues. Pressure Tech Ltd support with product selection recommendations only - it is the users responsibility to ensure the product is suitable for their specific application requirements.



PRESSURE TECH LTD Unit 24, Graphite Way, Hadfield, Glossop, Derbyshire, UK, SK13 1QH

T +44 (0)1457 899 307 E sales@pressure-tech.com

W www.pressure-tech.com



MF401 Datasheet

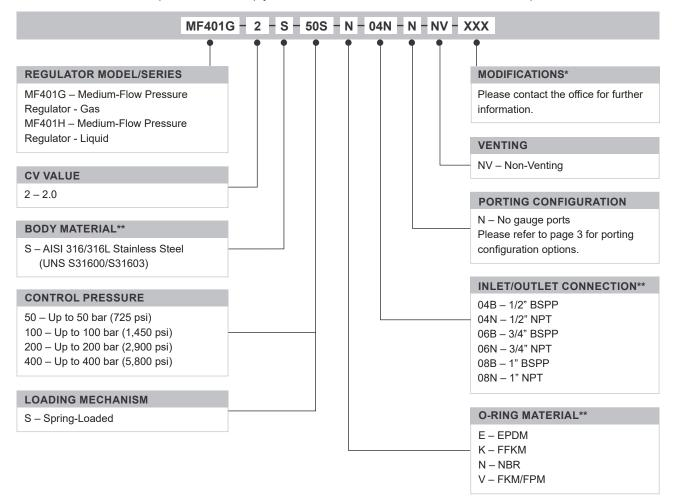
MEDIUM-FLOWPRESSUREREGULATOR



• Gas	• Liquid	Diaphragm	Piston	Self- Venting	Non- Venting	Max Inlet: 400 bar (5,800 psi)	Max Outlet: 400 bar (5,800 psi)	Cv 2.0

ORDERING INFORMATION

To build a Pressure Tech part number, simply combine the characters identified below in sequence:



	PART NUMBER	DESCRIPTION
Service Kit	SRK-MF401-2-B	Various 'Balanced' options available
Service Kit	SRK-MF401-2-U	Various 'Unbalanced' options available
Panel Mount Ring	PT-C-061-006-RING	-

TRADEMARKS: Inconel® is a registered trademark of Inco Alloys International

* Where applicable

** Other connections/materials may be available - please contact the office

Product availability and specifications contained herein are subject to change without notice. Consult local distributor or factory for potential revisions and/or service related issues. Pressure Tech Ltd support with product selection recommendations only - it is the users responsibility to ensure the product is suitable for their specific application requirements.



Haldatec
Phone: +61 3 9872 5822 Email: sales@haldatec.com.au Website: www.haldatec.com.au

